Schulte A.^{1,3}, Maschke R.², Laidlaw D.¹, Anderlei T.¹

¹ Kühner AG, Birsfelden, CH ² ZHAW, Wädenswil, CH ³ Corresponding author

Kuhnershaker

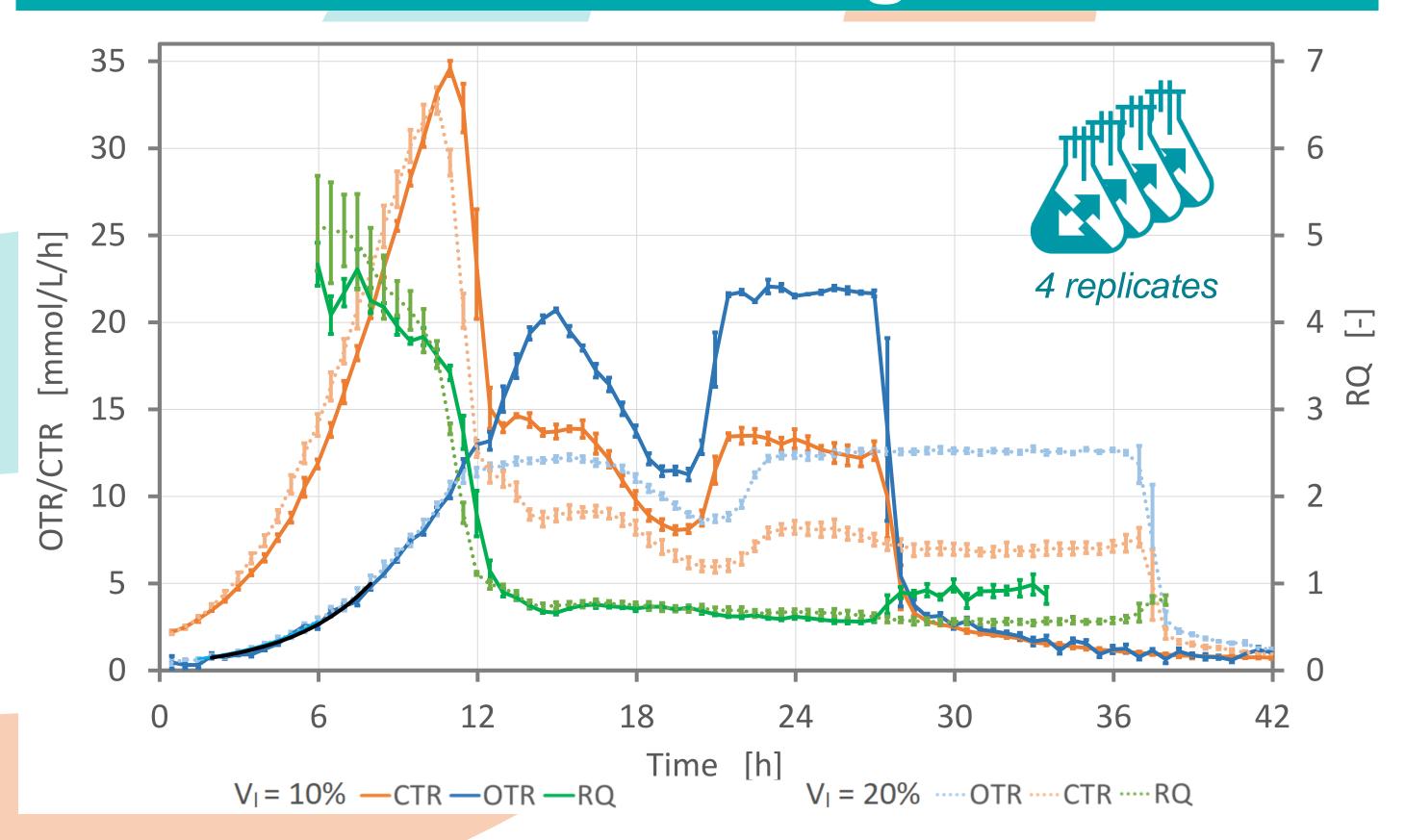
Introduction / Abstract

To facilitate and speed up process- and media development, online measurement techniques for shake flasks accompany manual sampling for maximum information output per cultivation. Off-gas analysis gives oxygen transfer rate (OTR), carbon dioxide transfer rate (CTR) and respiratory quotient (RQ) as quantitative measures of the physiological state of the culture. On shake flask scale, multiple cultivations are usually run in parallel. Off-gas analysis should therefore be cost effective, easy to handle and versatile to match various applications. Therefore, we developed a shake flask off-gas analysis system for non-invasive online determination of OTR,

CTR and RQ. TOM (Transfer rate Online Measurement) is built modular for off-gas analysis in 4, 8, 12 or 16 individual shake flasks. The new Kuhner TOM can be applied to various shake flask sizes and types (baffled, plastic, glass) enabling the user to get information about their existing cultivation procedures.



Process understanding

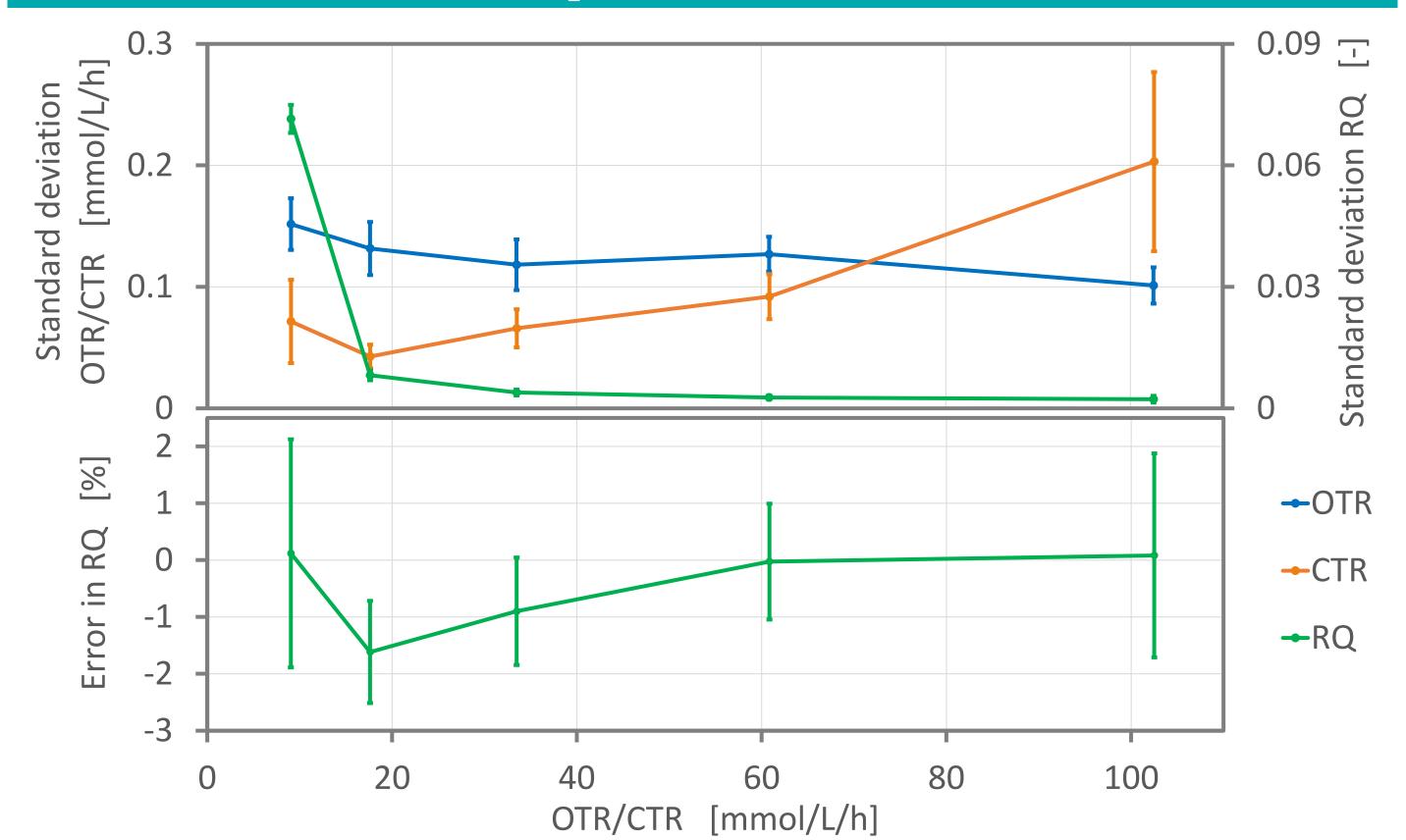


S. cerevisiae, YEP-medium (20 g/L glucose), n = 250 rpm, V_{flask} = 250 mL, $d_0 = 25$ mm, T = 30°C, varying filling volumes (10%, 20%), Average values from 4 individual cultivations are presented with corresponding standard deviations.

Exponential growth occurs during the first 8 h at an RQ of 4-5, indicating production of a reduced product (e.g. ethanol). Depletion of glucose is indicated by the drop in CTR after approx. 10 h. This is accompanied by a metabolic switch to an RQ of approx. 0.65 indicating growth on a reduced substrate (e.g. ethanol). Both cultivations run into oxygen limitation after 22 h and 23.5 h. This allows for the calculation of k_I a values for the respective cultivation conditions.

| Filling volume | Maximum OTR [mmol/L/h] | k _L a [1/h] | μ _{max} [1/h] |
|----------------|------------------------|------------------------|------------------------|
| 10% | 21.7 | 127 | 0.32 |
| 20% | 12.6 | 77 | 0.33 |

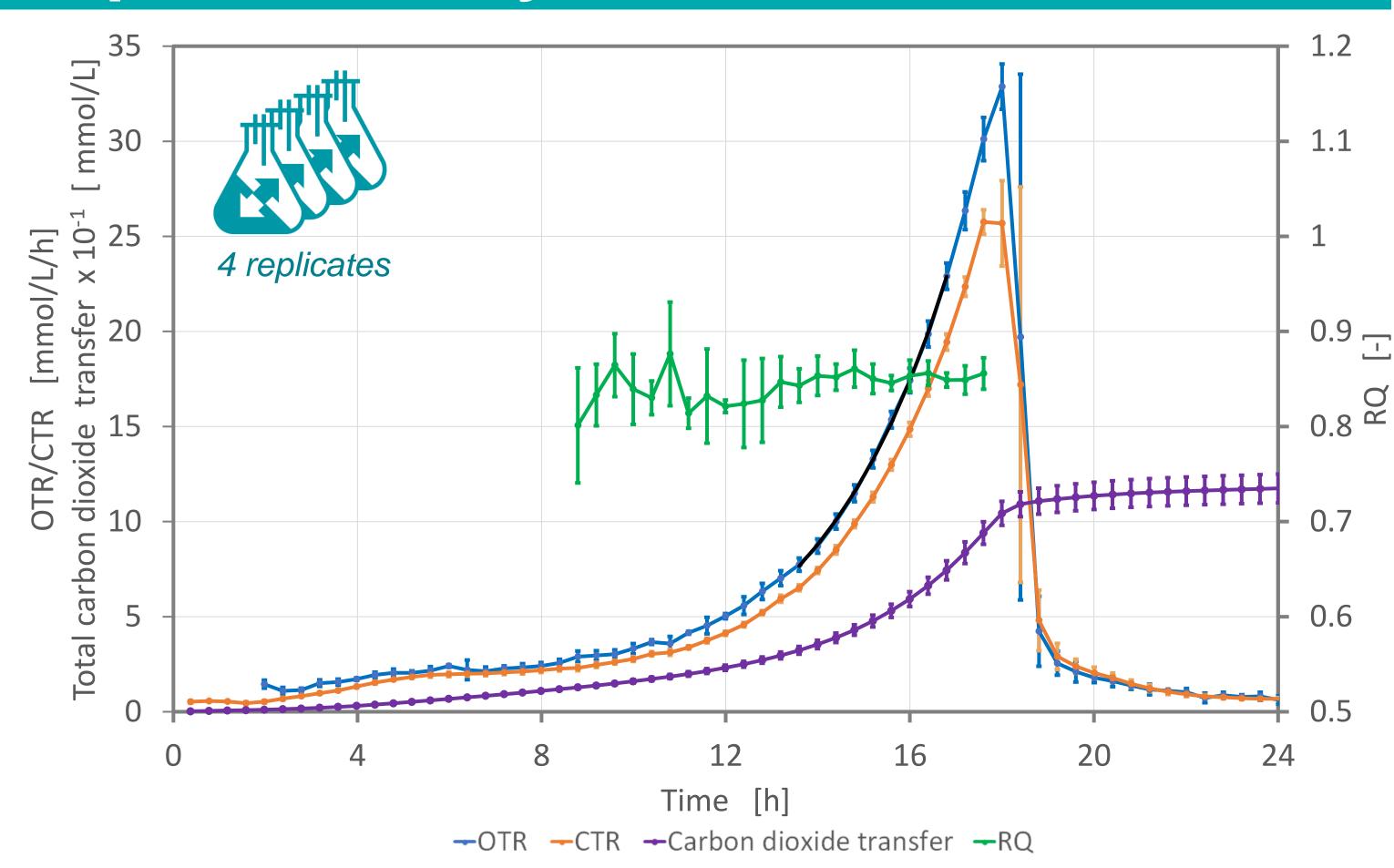
Measurement precision



Average standard deviation in OTR, CTR and RQ measurement in 12 individual shake flasks, T = 30°C, n = 200 rpm, $d_0 = 25$ mm, 4% filling volume. Determined with model system at RQ = 1.

Precision of OTR and CTR measurement depends on filling volume and measurement frequency (here 3/h). It is slightly concentrationrange dependent due to non-linearity of CO₂ sensor output.

Reproducibility



E. coli, Biener medium (5 g/L glycerol, 5 g/L ribose), n = 300 rpm, $V_1 = 4\%$, $V_{flask} = 500$ mL, T = 30°C, $d_0 = 25$ mm. Average values from 4 individual cultivations are presented with corresponding standard deviations.

E. coli was cultivated in defined Biener medium containing 5 g/L glycerol and 5 g/L ribose to investigate the preferred C-source and respective growth rates. Shaking conditions were not oxygen-limiting as no saturation in OTR is visible. Surprisingly, no diauxic growth is visible, indicating that both glycerol and ribose are metabolized simultaneously. This is supplemented by the measured RQ which does not change significantly throughout the cultivation and well matches the theoretical RQ for simultaneous consumption of both C-sources.

RQ is calculated as quotient of measured CTR and OTR. Precision and significance is therefore a function of accuracy and noise of these measures. It is improving with higher respiration (see passage "measurement precision").

| Total carbon dioxid transfer [mmol/L] | Yx/s [g/g] (from carbon balance) | | Theoretical RQ [-] (for simultaneous consumption) |
|---------------------------------------|-------------------------------------|------|---|
| 117 | 0.55 | 0.34 | 0.833 |

Conclusion

Off gas analysis on shake flask scale comes with various information that speed up media- and process development and scale-up:

Growth rate, substrate consumption and limitation, pH and substrate inhibition, product formation and inhibition, balancing of carbon dioxide, oxygen limitation, k, a and out of phase operating conditions can be derived from off-gas analysis data.

Kuhner TOM is a new versatile off gas analysis system that enables the user to collect this information with high precision OTR, CTR and RQ measurement.

References:

- Aidelberg, G., Towbin, B. D., Rothschild, D., Dekel, E., Bren, A., & Alon, U. (2014). Hierarchy of nonglucose sugars in Escherichia coli. https://doi.org/10.1186/s12918-014-0133-z
- Anderlei, T., Zang, W., Papaspyrou, M., & Büchs, J. (2004). Online respiration activity measurement (OTR, CTR, RQ) in shake flasks. https://doi.org/10.1016/S1369-703X(03)00181-5
- Von Stockar, U., & Liu, J. S. (1999). Does microbial life always feed on negative entropy? Thermodynamic analysis of microbial growth. https://doi.org/10.1016/S0005-2728(99)00065-1

Acknowledgement

Special thanks to Prof. Dr. Eibl from ZHAW Wädenswil who supported the E. coli cultivation in his laboratories.



