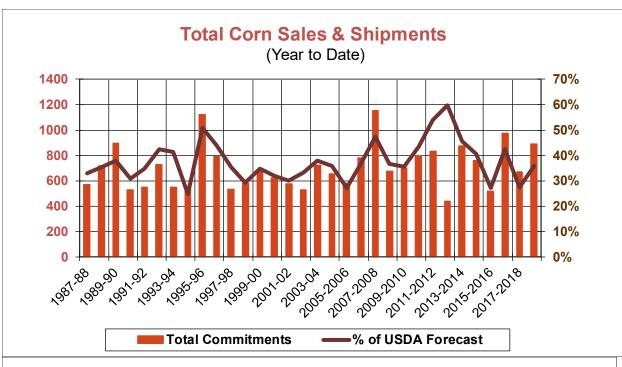
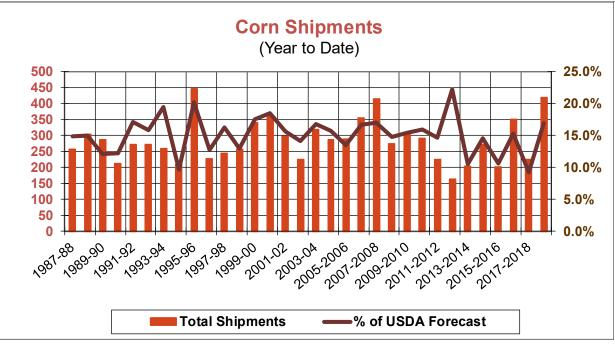
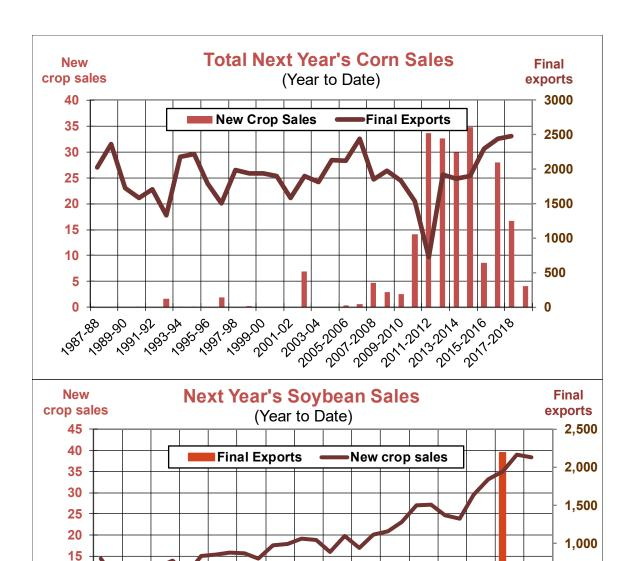
Weekly Export Sales (million bushels)			
AS OF WEEK ENDING	11/1/18		
	Wheat	Corn	Soybeans
Old Crop Sales	24.3	27.6	14.3
New Crop Sales	0.0	0.0	0.1
Total Sales	24.3	27.6	14.4
Prior Week	21.4	15.5	14.6
Trade Estimates	16.5	29.5	20.2
Rate to reach USDA Forecast (Old Crop)	17.2	34.9	21.3
Export Shipments	12.1	53.3	41.7
Rate to reach USDA Forecast	23.6	47.4	35.6
Commitments % of USDA estimate (Old Crop)	63%	36%	38%
5-year average for this week	60%	37%	70%
Shipments % of USDA est.	43%	17%	15%
5-year average for this week	42%	12%	22%
Source: USDA, Reuters, Farm Futures			







'88' '89, '88, '88, '89, '88, <sup>1</sup>00, <sup>1</sup>0 \$\$

