Loving

MARCH APRIL 2023 • Issue 30

SCALE OF

In the Spotlight

A contemporary mid-pink that has us all swooning this spring.

Hello

Welcome to the family CLARISSA HUI

The renowned textile designer prings her signature design handwriting to a new collection.

GORGEOUS The year is in full swing and it's time to say hello to our gorgeous new collections

S

Loving your HOMES • Recipes for LOVE • Easter Basket UPCYCLE • Songs to DECORATE TO





ello gorgeous! We're talking about our beautiful new wallpapers and fabrics of course! We have over 60 fabulous new luxury wallpapers that are all waiting to find their loving homes with you. With so much to talk about, we've highlighted some of our favorites in this issue but head over to our website to see the full collection.

Heading into lighter mornings it's refreshing to see a much brighter colour palette across the collection, featuring beautiful heritage sage tones, pops of mulberry, pinks and much loved lighter blue tones. After a long hard winter, these lighter hues are well received!

Trend TALK

"Heading into lighter mornings it's refreshing to see a much brighter colour palette ..."

JAMES / BRAND MANAGER

We also have some exciting news! We are proud to welcome renowned textile designer Clarissa Hulse into the Graham & Brown family. Her design handwriting is a breath of fresh air and we are really excited to embark on this collaboration. We even have a chance for you to win a room makeover to celebrate, find out all the details over on Instagram.

Also in this issue of Loving Home, take a look at our easter hanging basket tutorial to freshen up your floral displays using leftouer Exterior Eggshell paint. Do some baking, we've all enjoyed a cookie baked by the fabulous Estelle in the office, so much so we've shared the recipe for you to try at home!

In this ISSUE

TREND TALK	3
HELLO GORGEOUS - New in!	6
Shop the Looks	10
In the Spotlight: BOBBI	16
CLARISSA HULSE - New in!	18
How to: EASTER HANGING BASKETS	24
THE IMPORTANCE OF SAMPLING	26
RECIPE FOR LOVE	28
SONGS TO DECORATE TO	30
LOVING YOUR HOMES	31



We love nothing more than leafing through the top interior press magazines and being inspired! From our perfectly partnered wallpaper and paint to our stunning murals, we have something for everyone!



VIXEN PAINT

HOUSE AND LIFESTYLE MAGAZINE



FLORENZIA DUSK WALLPAPER YOUR HOME MAGAZINE

CONGO NIGHTFALL BESPOKE MURAL WOONMAGAZINE.NL



GRIZEDALE GREEN BESPOKE MURAL THE TIMES (UK)

Hello GORGEOUS

The year is in full swing, spring has sprung, and it's time to say hello to longer days, lighter jackets, and leafier landscapes. And as we emerge from our wintery cocoons, it's the perfect time to refresh our homes to reflect our breezier dispositions.

Enter our gorgeous new collections! Whether you want to wake up to the joy of a blooming meadow to start your day off right or give some love to the home office to keep you focussed when the blue skies outside are calling, our newest palettes and patterns have you covered.



Leading the charge is the luxuriously chic Amherst's Garden design, inspired by the majestic Lady Amherst pheasant that once roamed the stateliest of English gardens. The design is available across our window dressing range and on a shimmering wallpaper that reflects the springtime light just right. Choose from satisfyingly subdued tones of Mulberry and Sage, or be bold with the warmer options of Teal and Bronze; each colourway has four perfectly partnered paints for a full-room solution.

"The Greenskeeper design illustrates a unique lattice style fencing pattern giving a gentle nod to the intertwining architecture that takes us on an endless journey," explains James Greenwood, Interior Expert at Graham & Brown. "The repetition of the geometry in the design welcomes tranquillity, giving us space to think and inviting creativity. I would recommend using this design in an office space, the relaxing design will welcome innovative thoughts and originality."

The Wallflower collection is the perfect design to welcome spring in, with palettes reminiscent of each stage of the day. The Day colourway features softer tones on a sage backdrop that's perfect for the early rising optimist, while the Night Garden colourway boasts pops of colour against black for maximum night-time escapism. Style your choice with perfectly partnered window dressings and paints.







WALLPAPER Amherst's Garden Mulberry grahambrown.com

Amherst's Garden Mulberry wallpaper, perfect for adding warmth to the home. Set in a calming dusky mauve colourway, this floral design is complimented by light and dark shades of grey.

Spiced Mulberry grahambrown.com

PAINT Pisa & Spiced Mulberry

grahambrown.com

Pisa

grahambrown.com

FLOORING Oxford Herringbone Golden Smoked Oak directwoodflooring.co.uk ORNAMENT Mbata Brass Candlestick in Antique Black fab-home.co.uk



ORNAMENT Buddha Head tkmaxx.com

> ORNAMENT Tribal Vase Medio nordicnest.com



ORNAMENT Rhea Deco Black Metal fab-home.co.uk



VOGUE FASHION







WALLPAPER Greenskeeper Geo Ink grahambrown.com




CUSHION Rope Cushion Cover 50x50cm nordicnest.com



LAMP

White Cyrus Ceramic Lamp madeindesign.com



Boho 828 Rug dunelm.com





WALLPAPER Wallflower Day grahambrown.com



CUSHION Dusky Green Opulence Cushion grahambrown.com



CURTAINS Wallace Sunshine grahambrown.com

RUG Chantico Moroccan



Lattice Grey Shag Rug wellwoven.com

LIGHTING

Dunelm.com

Soria Flex Fitting



Quintessentially Spring, Wallflower Day introduces light to any room of the home. Designed with an on trend sage green background, hints of pastel pink and yellow offer joyful colour with a calming undertone.

To carry the daffodil yellow shade throughout the room, we have styled this design with our Wallace Sunshine curtains.

> BED FRAME Anyday Bonn Upholstered Bed Frame, King Size, Saga Grey johnlewis.com

THROW Herringbone Tasselled Recycled Cotton Throw Ochre idealtextiles.co.uk



14



ім тне Spotlight

you're looking for the perfect mid pink, then ook no further than our sublime springriendly shade Bobbi. This colour is bright and pold yet rich and full of depth.

g- pair with our new Wallflower Day design – availat nd as wallpaper, curtains and blinds - to embra Springtime florals.

We love this shade on a front door to add some wow Love the cold to your entryway or paired with perfectly partnered No problem! wallpaper for a showstopping interior. Try our are the perfect

to add some wow Love the colour but not feeling patterns right now? erfectly partnered No problem! Our Wallace Peach curtains and blinds interior. Try our are the perfect tonal counterpart.



WALLPAPER Tigerlily Sky grahambrown.com

PAINT Whirl and Bobbi grahambrown.com



CUSHION Dusky Pink Luxe grahambrown.com

FABRIC Wallflower Day grahambrown.com







We welcome CLARISSA HULSE to the family

ARTIST CLARISSA HULSE'S LATEST LUXURY WALLPAPER COLLECTION IS AN INVITATION TO WANDER INTO A MAGICAL WILTSHIRE MEADOW - WHERE WILDFLOWERS AND SEEDHEADS GLOW AGAINST LUMINOUS, OPEN SKIES.

This collection is the culmination of over twenty years spent handprinting botanical designs, and is a celebration of the timeless beauty of the natural world. Every leaf, stem, bud and flower was collected by Clarissa in the wilds of Wiltshire, and carefully photographed back in her London studio.

Renowned for her evocative use of colour, the four colour palettes in this collection - morning dew, golden hour, dusky skies and midnight garden - have been meticulously selected by Clarissa to create more than just a colour scheme.

The ombre hues capture an atmosphere, which will lift and transform any room.



Clarissa's secret is to then interfere as little as possible with nature's own compositions, in order to capture the effortless elegance of organic patterns.














'Now more than ever, we're starting to realise the importance of nature and how precious every tree and plant is. My aim with this collection is to share my eternal wonderment at nature, and to bring some of that beauty and feeling into your home. I hope it brings you joy too.'

For your chance to

WIN A CLARISSA HULSE STYLE ROOM MAKEOVER including two cushions

head over to our Instagram @grahambrown

Competition closes on the 27th of March, the winner will be selected at random and announced that week. Good luck everyone!

HOW TO ...

EASTER hanging baskets









YOU WILL NEED

- A wicker hanging basket
- Paint brushes
- 2-3 G&B Exterior Eggshell paints
- \cdot Seasonal bedding plants
- Compost



First add an all over base colour using two coats of Exterior Eggshell paint.

TIP: *Hang up to dry!*



Get creative! Use a contrasting paint colour to add a design. Then set aside to dry.

TIP: Add a smaller brush at this stage to ensure accurate results.



Finally, fill your basket ¾ with compost. Using your fist create holes to pot your seasonal bedding plants.

TIP: *Make sure to leave space between each plant so they have room to grow!*

Let's get to know EACH OTHER

first ...

The real reason you shouldn't skip the sample stage on your next project

'ue all done it before, fallen in love with a wallpaper or paint shade and ran with it, only to get the 'ick' when it's on the walls. That's why we always recommend sampling products before committing to the final purchase. Spending a little bit of money planning the project could save you a lot in the long run.

make than just throwing the paint, wallpaper or fabric on the wall, so we have some recommendations to make sure you make the right decisions when it comes to decorating your room.

Don't rush to make a decision. Move the sample around the room, or if you've opted for a paint tester pot, paint little patches around the room. Colour can appear to change and can even depend on the direction the light in the room comes from. Take a look at different

times of day, don't just review once in a mad dash to leave the house. As natural light moves around it can have an effect on how the eye perceives the colour, more so heading into the evening when you will use artificial lighting in the room.

Stuck between two? Eyes can get easily overwhelmed. You will perceive colour differently depending on what colour it is placed next to. Make sure you check your There is a little more consideration to colours in isolation to ensure your mind doesn't play any tricks!

> Colour theory goes the same for wallpaper, but with one added food for thought! If you are planning to refresh your wall with a new design but keep your paint the same, this is your opportunity to check your scheme will still work. It's also an opportunity to see the texture of the wallpaper and if you opt for an A3 sample see the scale of the design.

Now are you ready to start sampling?



Recipe for EASTER COOKIES

Ingredients ~ 8 cookies

100g soft light brown sugar
75g white granulated sugar
125g unsalted butter, room temperature
1 tsp vanilla extract
1 medium egg
2 tsp baking powder
1 tsp salt
200g chopped sugar-coated chocolate eggs
50g sugar-coated chocolate eggs for decoration

- 1 Cream the light brown sugar, white sugar and butter in a large bowl until fully combined then add the egg and vanilla extract. Beat until smooth.
- 2 Add the flour, baking powder and salt and combine until a dough is formed.
- 3 Add the chopped sugar-coated chocolate eggs or chocolate chips and distribute evenly through the dough.
- Form the dough into 8 evenly sized balls on a tray and leave to chill in the fridge for around 30 minutes.
- 5 Whilst the dough is chilling, preheat the oven to 200C/180C fan and line your baking tray with baking paper.
- 5 Remove the dough from the fridge and bake for 13 minutes. Apply the sugar-coated chocolate eggs on top of each cookie for decoration then leave the cookies to cool for another 30 minutes before serving.



To Drink

BOOZY EASTER HOT CHOCOLATE

Ingredients

200ml milk 1 tbsp cocoa 50ml Irish cream liqueur (optional) Your favourite chocolate treats

- Heat milk over the stove until steaming and pour into a mug.
- Add cocoa into your milk and mix then add Irish cream.
- 3 Finish with your favourite toppings. Try grating some of your Easter eggs over the top!

Like our tablecloth? Discover our new collections of Curtains & Blinds.

SONGS TO DECORATE TO

March / April

Hung Up	MADONNA
Flowers	MILEY CYRUS
I'm Good (Blue)	BEBE REXHA FT. DAVID GUETTA
First Class	JACK HARLOW
Break My Soul	BEYONCÉ
Used To Know Me	CHARLI XCX
Wicked Games	PARRA FOR CUVA FT. ANNA NAKLAB
Beggin'	MADCON
Pump It	BLACK EYED PEAS
Crazy In Love	BEYONCÉ




OPEN THE SPOTIFY APP AND TAP SEARCH, TAP THE CAMERA ICON AND SCAN THE CODE ABOVE
















LOVING

Tag us, submit a review and become part of the Loving Home family

#grahamandbrown #lovinghome





grahambrown.com